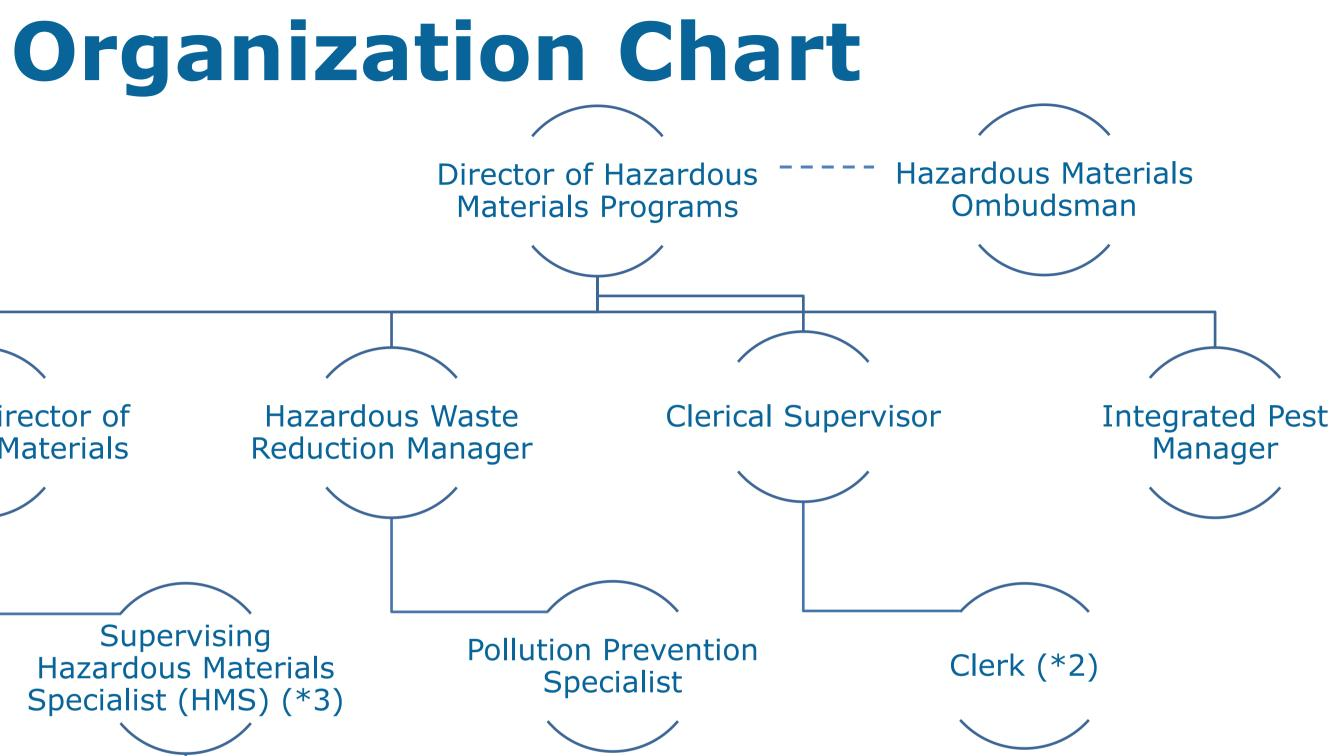
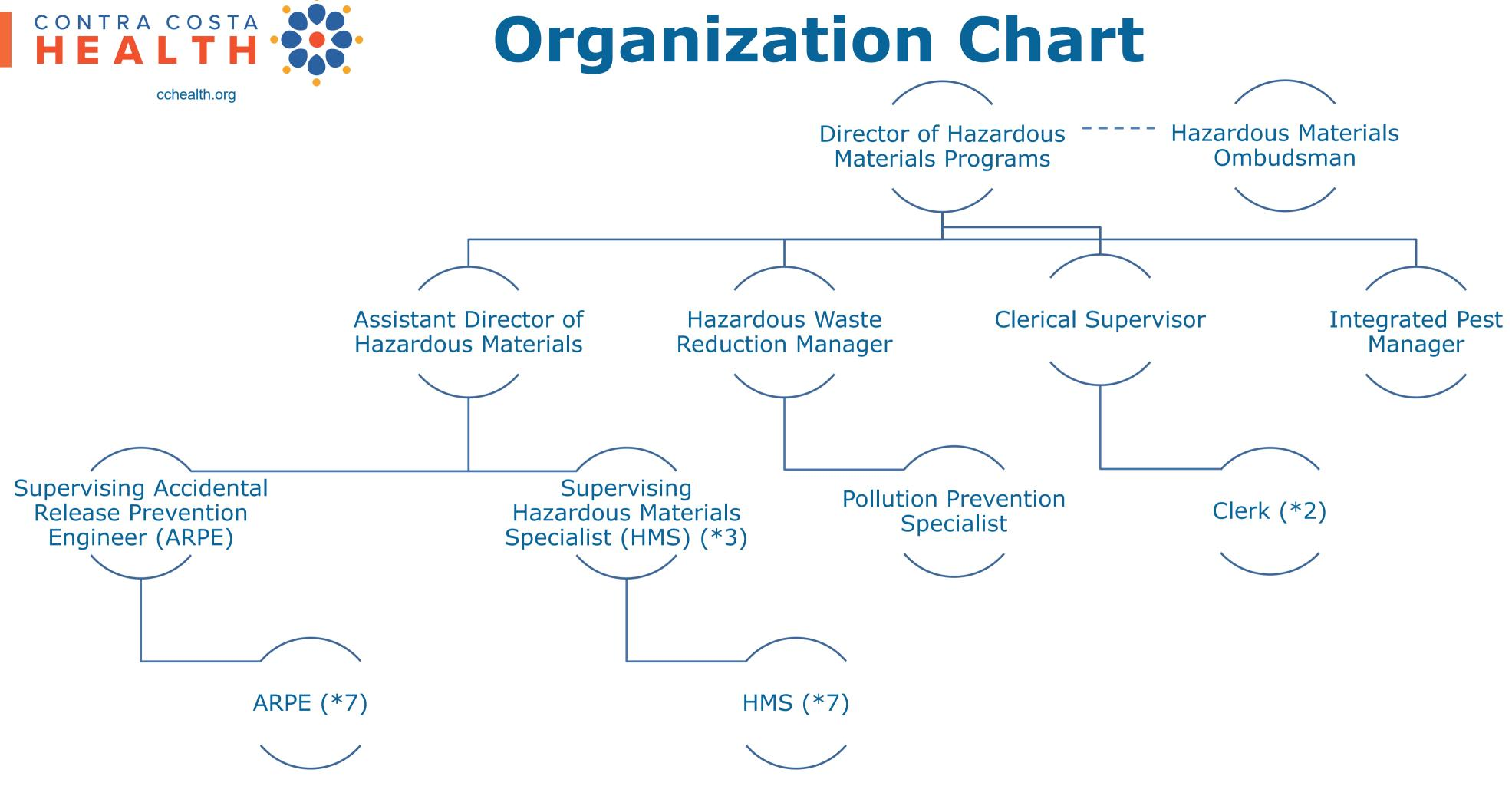


## Hazardous Materials Division Proposed Fees Hazmat Commission

July 25, 2024









### **CCHHMP Mission**

To protect human health and the environment by preventing pollution, increasing process safety knowledge and environmental awareness, responding to incidents, and implementing consistent regulatory compliance and enforcement programs.

#### Certified Unified Programs

### Incident Response (IR)

#### Green Business

#### Integrated Pest Management (IPM)



### **Certified Unified Program Agency** (CUPA)



Hazardous Materials Business Plan (HMBP)

Above Ground Petroleum Storage (APSA)

Underground Storage Tanks (UST)

California Accidental Release Prevention (CalARP)

Hazardous Waste Generator (HWG)




#### CERTIFIED UNIFIED PROGRAM AGENCY (CUPA)

- Over 4,000 inspections completed annually
- High level of engagement with CUPA Board and associated workgroups
- Regulatory Oversight and Assistance with single wall to double wall tank conversion for UST
- Implementation of Tank in Underground Area APSA rule
- Overseeing independent investigations for:
  - MRC 2022 Spent Catalyst Incident
  - Marathon 2023 Fire and Injury



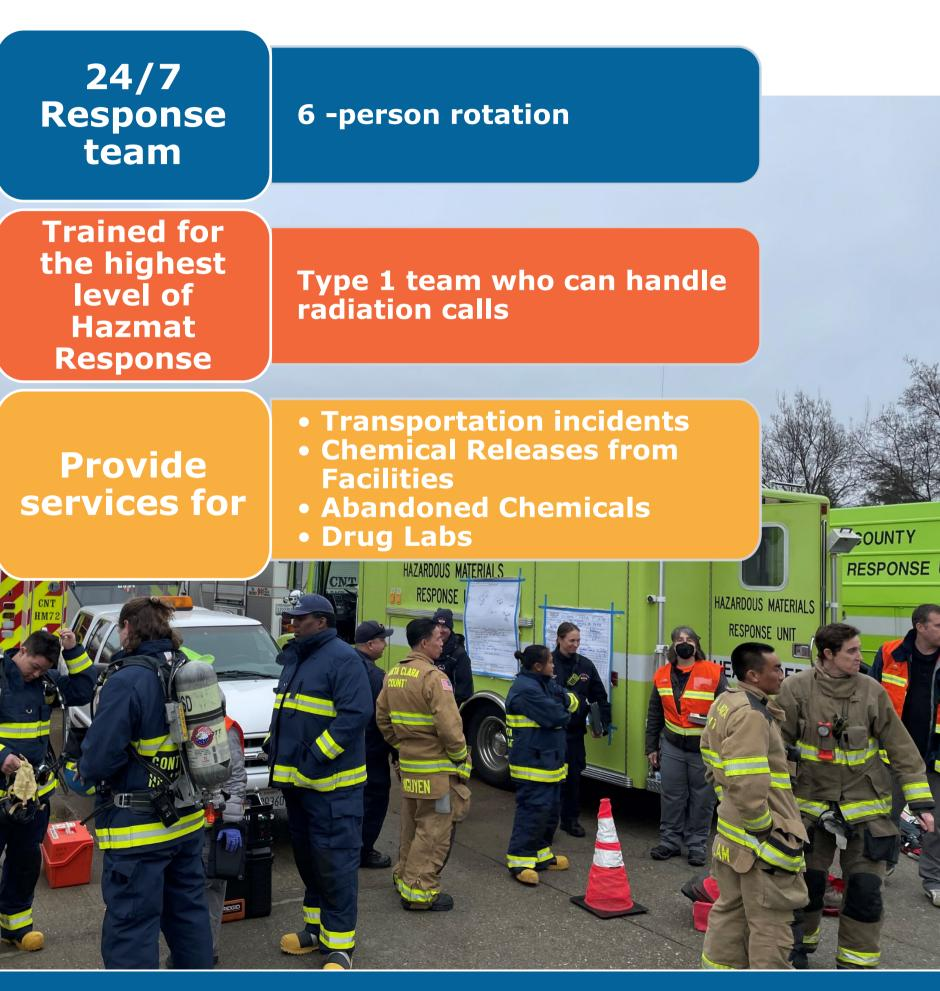








### **Incident Response Team**

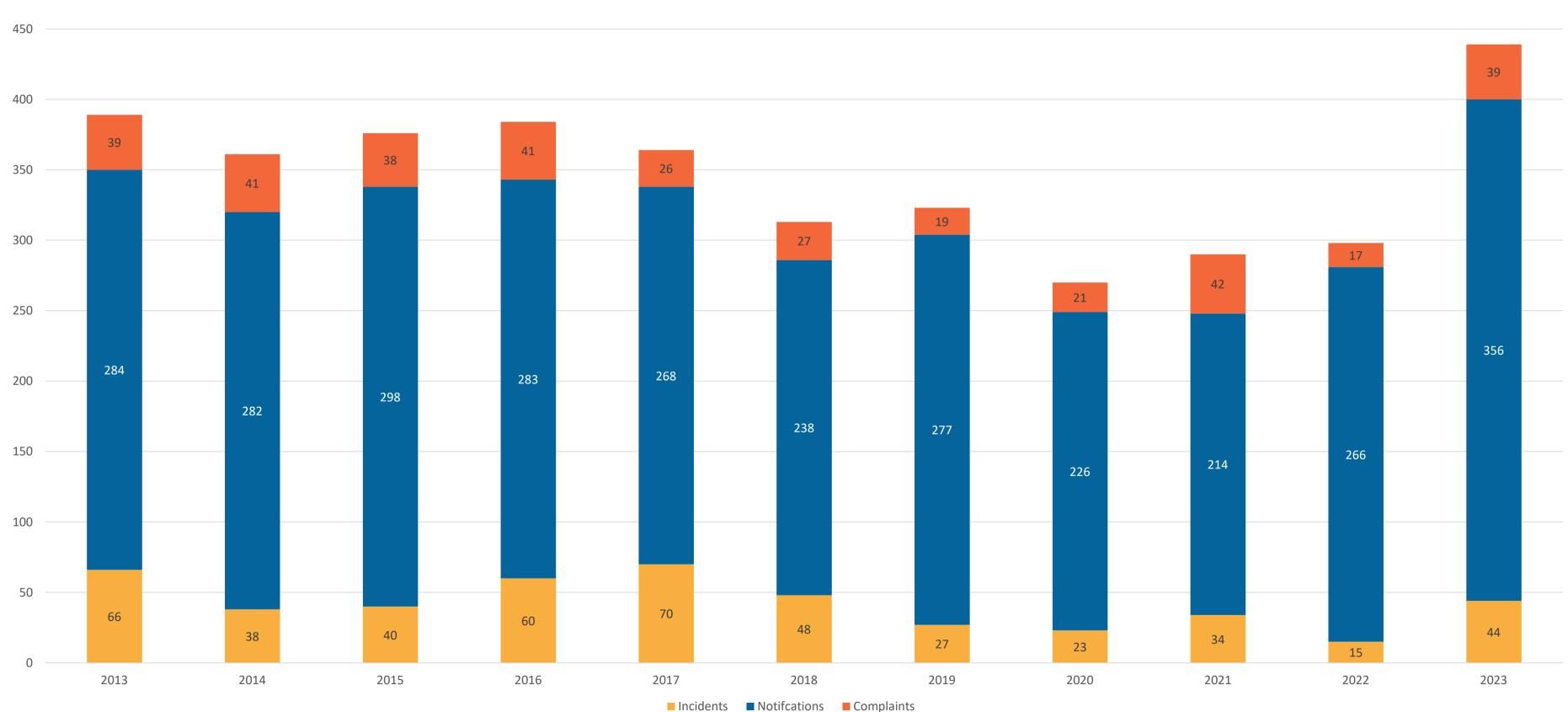




### **Incident Data Over 10 Years**

cchealth.org

500











### **Green Business Program**

#### ENERGY

POLL	UTION	PREVENTION	

SOLID WASTE

TRANSPORTATION

WASTEWATER


WATER

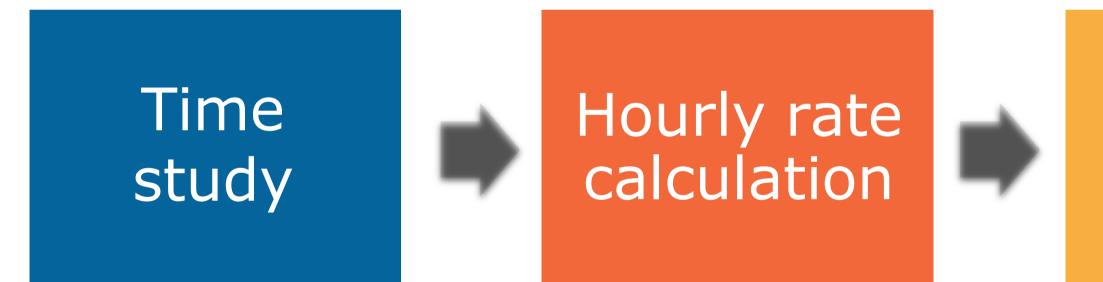
COMMUNITY







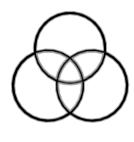




#### **Statutory Requirements:**



### **Fee Development Process**









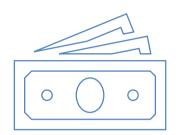
### Internal review & verification

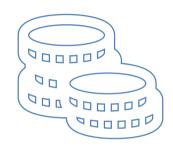


### **Fee Goals**

cchealth.org







#### **Cost Recovery**

#### **Equitable Fees**



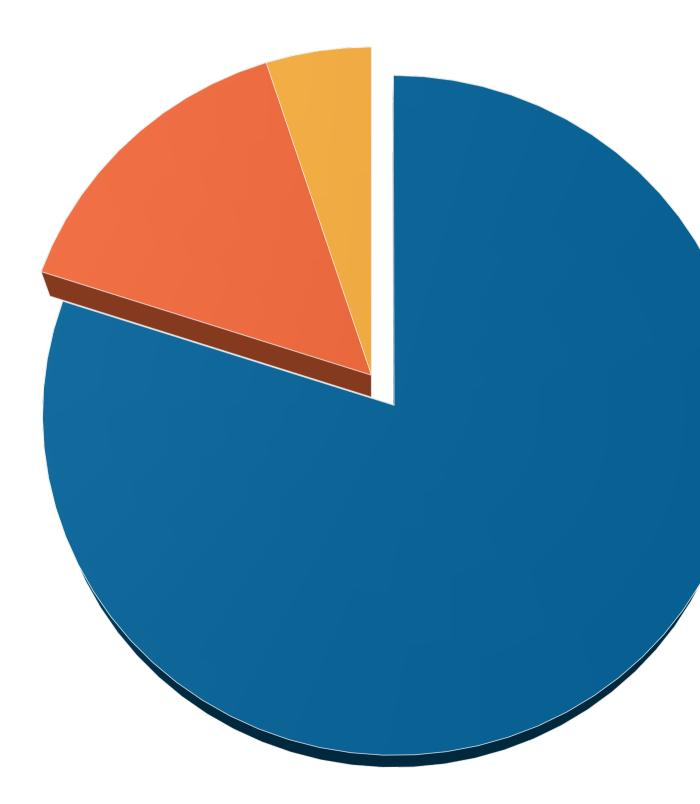
#### Increased Transparency



#### Improved Customer Service







#### Salary and Benefit

#### Infrastructure and Technology

Miscellaneous





	FY 2012-20213	FY 2022-2023	<b>Proje</b> *includes 3
Division Expenses*	\$8,125,943	\$9,353,249	\$10,2
	*Does not i	nclude CWS	


ected\* 3 new positions

#### 241,550


#### Over the last decade expenses have gone up ~15%



### **CUPA Fee Changes**



**Quantity Generators** 



#### Shifted from number of employees to number of chemicals



add on for risk.

### Introduction of new category and fee for Very Small

#### Changed entire methodology based on time with an





- Current Fee Structure collects ~50% of the current cost to Operate the CWS Methodology has been changed in how cost are distributed.
- Base fee has been introduced.
- Proposed Fee Structure allows for 100% cost recovery.
- A higher share of the cost is given to those who are higher utilizers.
- Charged to facilities that are high risk

# **Community Warning System**





#### Hazardous Waste Generator Program

Very Small Quantity Generator not including RCRA waste Generation

(Less than 1.3 tons)

Less than 5 tons/year

5 tons or more but less than 12 tons/year

12 tons or more but less than 25 tons/year

25 tons or more but less than 50 tons/year

50 tons or more but less than 250 tons/year

250 tons or more but less than 500 tons/year

500 tons or more but less than 1,000 tons/year

1,000 tons or more but less than 2,000 tons/year

2,000 tons or more/year

**Onsite Treatment** 

Permit by Rule (Fixed Units) per instance

**Conditional Authorization per instance** 

**Conditional Exemption per instance** 

<b>Current Annual Fee</b>	Proposed Annual Permit Fee
N/A	\$ 200
\$485	\$ 468
\$658	\$ 526
\$986	\$ 1,017
\$1,516	\$ 2,165
\$3,188	\$ 4,080
\$10,559	\$ 12,250
\$16,517	\$ 17,226
\$26,897	\$ 24,882
\$57,409	\$ 40,195
\$3,068	\$ 6,295
\$3,068	\$ 5,147
\$614	\$ 2,467



Hazardous Materials Business Plan Program	Number of Chemicals	Current Annual Permit Fee*	Annual Permit Fee
Less than 1,000		\$254	\$ 421
1,000 or more but less than 10,000		\$672	\$ 531
10,000 or more but less than 100,000	1-15	\$1,051	\$ 935
100,000 or more but less than 250,000	1-15	\$1,905	\$ 1,171
250,000 or more but less than 500,000	1-15	\$3,522	\$ 1,971
10,000 or more but less than 100,000	16-50	\$1,051	\$ 1,357
100,000 or more but less than 250,000	16-50	\$1,905	\$ 1,653
250,000 or more but less than 500,000	16-50	\$,3522	\$ 2,172
10,000 or more but less than 100,000	51+	\$1,051	\$ 1,475
100,000 or more but less than 250,000	51+	\$1,905	\$ 1,751
250,000 or more but less than 500,000	51+	\$3,522	\$ 2,273
500,000 or more but less than 2.5 million	N/A	\$7,427	\$ 7,623
2.5 million or more but less than 10 million	N/A	\$11,898	\$ 8,427
10 million or more but less than 100 million	N/A	\$19,441	\$ 19,257
100 million or more but less than 1 billion	N/A	\$34,242	\$ 36,121
1 billion+ including Refinery flat	N/A	\$70 <i>,</i> 389	\$ 64,220
Conditionally Exempt	N/A	N/A	\$ 48



Underground Storage Tank Program	<b>Current Annual Permit Fee</b>	Annual Permit Fee or Activity Fee
<b>Operating Permit UST Base Fee (1st Tank)</b>	\$480	\$ 2,515
<b>Operating Permit Each Additional Tank</b>	\$720	\$ 574
UNDERGROUND STORAGE TANK CONS	TRUCTION/MODIFICATION ACTI	VITY
UST Installation (1st Tank)	\$4,753	\$ 7,273
Each Additional Tank per tank	\$514	\$ 766
UST Closure (1st Tank)	\$1,798	\$ 2,680
Each Additional Tank Closure	\$385	\$ 574
UST MODIFICATION		
Minor	\$938	\$ 1,340
Moderate	\$2 <i>,</i> 698	\$ 3 <i>,</i> 062
Major	\$4,753	\$ 5,168

Underground Storage Tank Program	<b>Current Annual Permit Fee</b>	Annual Permit Fee or Activity Fee
<b>Operating Permit UST Base Fee (1st Tank)</b>	\$480	\$ 2,515
<b>Operating Permit Each Additional Tank</b>	\$720	\$ 574
UNDERGROUND STORAGE TANK CONS	TRUCTION/MODIFICATION ACTIV	VITY
UST Installation (1st Tank)	\$4,753	\$ 7,273
Each Additional Tank per tank	\$514	\$ 766
UST Closure (1st Tank)	\$1,798	\$ 2,680
Each Additional Tank Closure	\$385	\$ 574
UST MODI	ICATION	
Minor	\$938	\$ 1,340
Moderate	\$2,698	\$ 3,062
Major	\$4,753	\$ 5,168



Aboveground Petroleum Storage Act Program	Current Annual Permit Fee	Proposed Annual Permit fee
Less than 10,000 gallons	\$536	\$ 386
10,000 gallons or more but less than 100,000 gallons	\$1,206	\$ 992
100,000 gallons or more but less than 1 million gallons	\$4,822	\$ 4,308
1 million gallons or more but less than 10 million gallons	\$6,429	\$ 10,054
10 million gallons or more but less than 100 million gallons	\$9,644	\$ 14,025
100 million gallons or more	\$16,074	\$ 42,534



#### California Accidental Release Prevention (CalARP) Progra

**Industrial Safety Ordina** 

Program 3/ISO Facility (ISO only fee)

Program 4/ISO Facility (ISO only fee)

**CalARP Program** 

Program 1

Program 2

Program 3

Program 3/ISO Facility (CUPA only fee)

Program 4/ISO Facility (CUPA only fee)

**CalARP Risk Factor Analysis Fee** 

ram	Annual Permit Fee*
ance	
	\$ 61,555
	\$ 59,412
	\$ 7,273
	\$ 41 <i>,</i> 343
	\$ 66,991
	\$ 41,037
	\$ 89,118
	To be calculated using existing MCEI



**Next Steps** 

- approval.
- board approval

### Comment Period Closed 7/17/24 August 13th: Present the New Fee Proposal to the Board of Supervisors for their review and

# New fees to go into effect upon





### Nicole A. Heath Adam Springer ccchazmat@cchealth.org 925-655-3200

